EMAC Administrator Guide



Setup User Access to EMAC

EMAC User Roles Available in ADEConnect

Role Name	Description
EMAC User	 EMAC user Level. Access to the EMAC Portal to view and provide monitoring program submissions for district level tasks. Additional permissions below based on monitoring program settings: View school level tasks Perform submissions for school level tasks Approve school submissions
EMAC User Read Only	For audit purposes- district read only view to monitoring program tasks. This role will not be able to update forms or submit documentation.
EMAC School User	School user Level. Access to the EMAC Portal to provide monitoring program submissions for the school.
EMAC School User Read Only	For audit purposes- school read only view to monitoring program cycle tasks. This role will not be able to update forms or submit documentation.
EMAC Administrator	Each Entity will have an EMAC admin role. Assign EMAC roles by monitoring program and cycle. District Administrators can assign district and school users to the monitoring program cycle. This is a separate role from the ADEConnect Entity Administrator.



ADEConnect



ADEConnect Checklist

New EMAC User This EMAC user does not have the EMAC link on the ADEConnect Page

- ✓ Add User to ADEConnect
- ✓ Add EMAC Role to User
- ✓ Select EMAC Role based

on the access needed

- EMAC User
- EMAC User Read Only
- EMAC School User
- EMAC School User Read Only



ADEConnect Entity Administrator

Steps to Add a User to EMAC

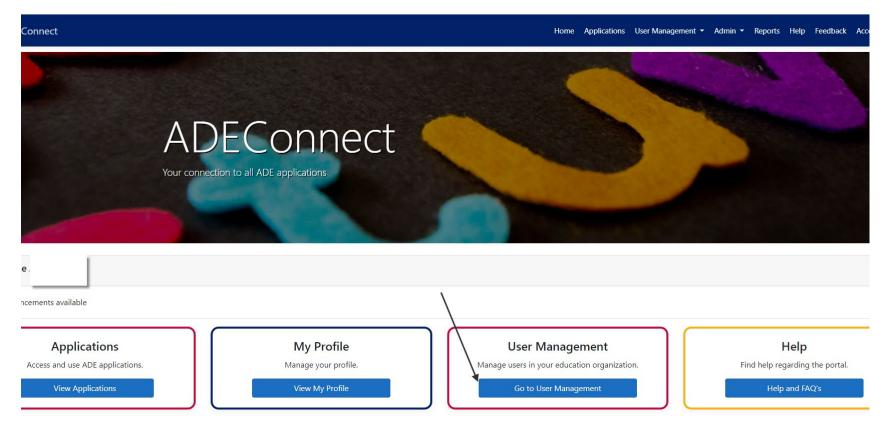
- Step 1: Go to <u>https://www.azed.gov/</u>
- Step 2: Select ADEConnect Menu Option



Department of Education

ADEConnect Entity Administrator

Step 3: Select the **User Management** menu option to setup user access to EMAC

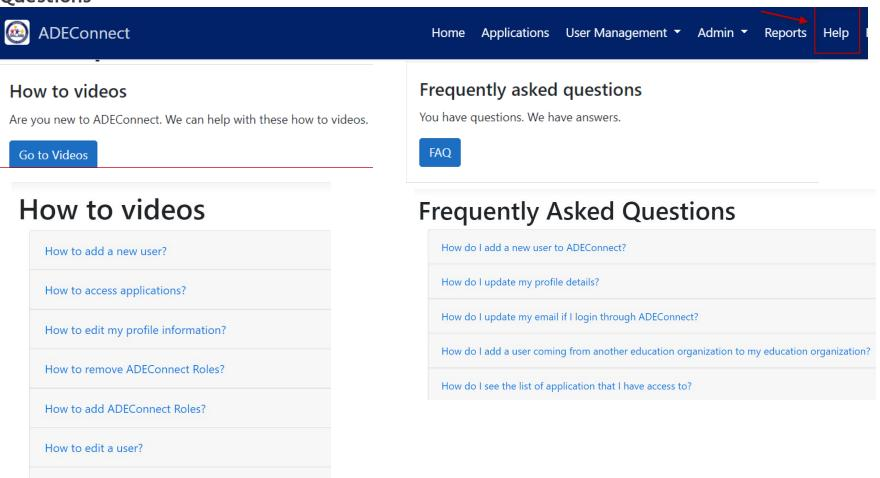




ADEConnect Entity Administrator

Do Not Know How to Add a User in ADEConnect?

Select the Help menu option for step by step How to videos or to view Frequently Asked Questions



How to remove a user?

EMAC Application



EMAC Checklist

EMAC User has access to the EMAC link on the ADEConnect Page

 Add EMAC User to Monitoring Program Cycle



Steps to add a user to an EMAC monitoring cycle

- Step 1: Go to <u>https://www.azed.gov/</u>
- Step 2: Select ADEConnect Menu Option





• Step 3: Select View Applications

Applications Access and use ADE applications.	
View Applications	

• Step 4: Select **EMAC**

		EMAC	☆ 🗹
--	--	------	-----

• Step 5: Select Home\Assign Monitoring Cycle

	Programming to the processing of the second			Organizatio	on Dashboard		
Chandler Unified District #80 (4242)	Monitoring Program Cycle Assignment by Organization			Assign Mon	Assign Monitoring Cycle		
					Search		
Monitoring Programs:	Education Organization Name	Program Area	Monitoring Program	Cycle Name	Fiscal Ye As		
Fiscal Year : 2021-2022	Chandler High School (5127)	21st CCLC	Test PAG	Test 1	2022 🛞		

Department of Education

 Step 6: On the Organization User Assignment Page, Select the Fiscal Year, Organization, Monitoring Program, and Cycle for assignment. Select the Search button.

Fiscal Year	2022	•
Organization	Chandler Unified District #80	•
Monitoring Program	BA Demo Monitoring Program	•
Cycle	Cycle1	•
	Search Clear	

• Step 7: On the Assignment Tab, Select the arrow next to the add button. Select the user from the dropdown list you wish to assign and then select the Add button.

• Step 8: User will appear on the list below the Add button.

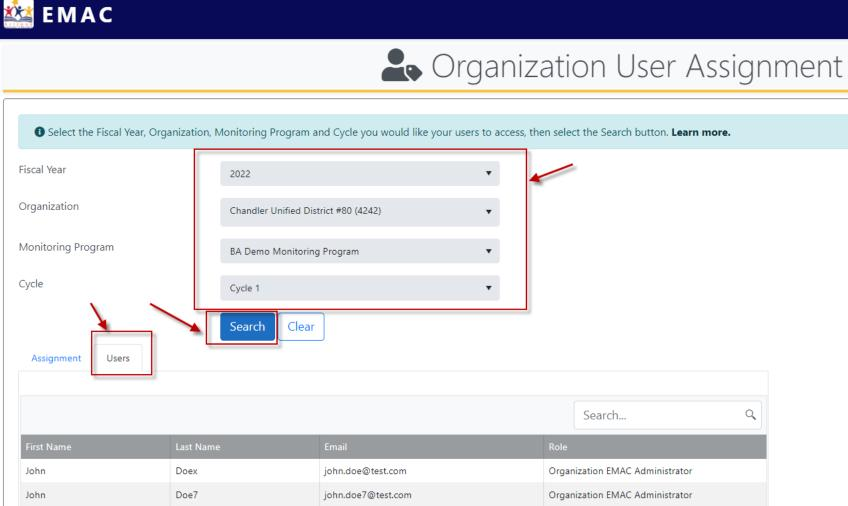
Assignment is complete.

Assignment	ent Users					
	Select the user to add to the monitoring program cycle selected above.				• Add	
				Search		0
F	First Name Last Name Email Add		Email Address	Search	Actions	_
	uatuser	leauserreadonly	uatuser.leauserreadonly@mailne	sia.com	:	



EMAC Administrator – EMAC User List

Organization User Assignment Page, Select **User** tab to view a list of available EMAC users for your organization



EMAC Administrator - Organization Dashboard

View list of monitoring programs

Chandler Unified District #80 (4242)	Monitoring Program Cycle Assignment by Organization				
					Search
Monitoring Programs:	Education Organization Name	Program Area	Monitoring Program	Cycle Name	Fiscal
Fiscal Year : 2021-2022	Chandler High School (5127)	21st CCLC	Test PAG	Test 1	2022
2021-2022 DEMO: Desktop Monitoring for EL	Chandler Unified District #80 (4242)	Exceptional Student Services	ESS- Monitoring FY2022	Cycle 4	2022
Programs (Cycle 6) BA Demo Monitoring Program ESEA - BA Demo Monitoring Program ESS- Monitoring FY2022 MP3	Anna Marie Jacobson Elementary School (5117)	Educator and School Excellence s per page	ESEA - BA Demo Monitoring Program	Cycle 2	2022

- QADemo-StudentMP
- Student Level Monitoring Program
- Student Services

View list of monitoring program cycle assignments by Organization

	Monitoring Program Cycle Assignment by Organization					Include Assigned Cycles			
				Sea	rch		٩		
	Education Organization Name	Program Area	Monitoring Program	Cycle Name	Fiscal Ye	Assigned			
	Chandler Unified District #80 (4242)	Educator and School Excellence	ESEA - BA Demo Monitoring Program	Cycle1	2022	\oslash	-		
	Chandler Unified District #80 (4242)	Exceptional Student Services	Student Level Monitoring Program	MP Cycle 4	2022	\odot			
	Chandler Unified District #80 (4242)	Office of English Language Acquisition Services	BA Demo Monitoring Program	Cycle 1	2022	\odot			
_	Chandler Unified District #80 (4242)	Office of English Language Acquisition Services	2021-2022 DEMO: Desktop Monitoring for EL Programs (Cycle 6)	EL Desktop Monitoring (Cycle 6)	2022	\oslash			
					Departin	ent of Educatio	an 🔤		